# 

## NanoSpeed<sup>™</sup> 1x1 Series Fiber Optical Switch

(SMF, PMF, High Power, Bidirectional)

(Protected by U.S. patent 7,403,677B1 and pending patents)

#### **Product Description**

The NanoSpeed<sup>™</sup> 1x1 series fiber optic switches are fast shutter device featuring very low loss, fast response, and high optical power handling. This is achieved using patented non-mechanical configurations with solid-state all-crystal designs, which eliminates the need for mechanical movement and organic materials. The NS fiber-optic switch is designed to meet the most demanding switching requirements of ultra-high reliability, fast response time, and continuous switching operation. The switch is bidirectional.

The NS Series switch is controlled by 5V TTL signals with a specially designed electronic driver having performance optimized for various repetition rate.



#### Performance Specifications

NanoSpeed Series 1x 1 Switch		Min	Typical	Max	Unit	
Central wavelength <sup>[1]</sup>		780		1650	nm	
Insertion Loss <sup>[2]</sup>	1260~1650nm		0.6	1.0		
	960~1100nm		0.8	1.3	dB	
	780~960nm		1.0	1.5		
On-Off Ratio [3]	20	25	35	dB		
Durability	10 <sup>14</sup>			cycles		
PDL (SMF Switch only		0.15	0.3	dB		
PMD (SMF Switch only		0.1	0.3	ps		
ER (PMF Switch only)		18	25		dB	
IL Temperature Dependency			0.25	0.5	dB	
Return Loss		45	50	60	dB	
Response Time (Rise, Fall)				300	ns	
Fiber Type		SMF-28, Panda PM, or equivalent				
Driver Repeat Rate	5kHz driver	DC	5		kHz	
	100kHz driver	DC	100			
	500kHz driver	DC	500			
Optic power Handling <sup>[4]</sup>	Normal power		300		mW	
	High power			5	W	
Operating Temperature		-5		70	°C	
Storage Temperature		-40		85	°C	

[1] Operation bandwidth is +/- 25nm approximately at 1550nm. The wavelength shorter than 960nm can be implemented in the special version.

[2] Measured without connectors. For other wavelength, please contact us.

[3] Measured at 5kHz, which may be degraded at higher repeat rate.

[4] Defined at 1310nm/1550nm. For the shorter wavelength, the handling power may be reduced, please contact us for more information.

15 Presidential Way, Woburn, MA 01801 Tel: (781) 9351200 Fax: (781) 935-2040

#### Features

- Solid-State
- High speed
- Ultra-high reliability
- Low insertion loss
- Compact

#### Applications

- Optical blocking
- Configurable operation
- Instrumentation



Revised on 3/13/21

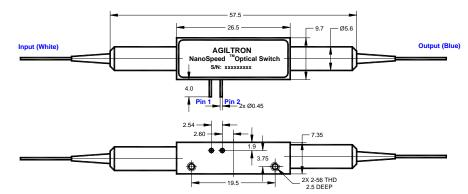


# NanoSpeed<sup>™</sup> 1x1 Series Fiber Optical Switch

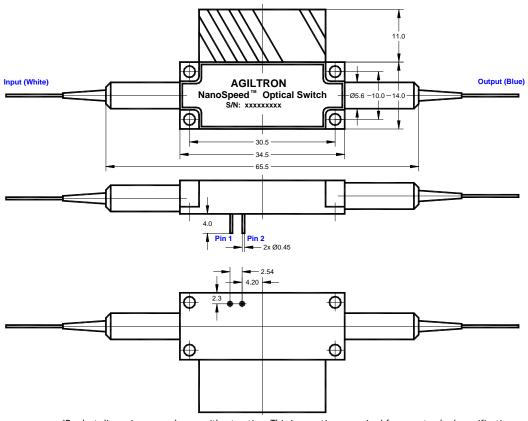
(SMF, PMF, High Power, Bidirectional)

#### Mechanical Dimensions (mm)





#### **High Power Switches**



\*Product dimensions may change without notice. This is sometimes required for non-standard specifications.

15 Presidential Way, Woburn, MA 01801 Tel: (781) 9351200 Fax: (781) 935-2040

www.agiltron.com

### NanoSpeed<sup>™</sup> 1x1 Series Fiber Optical Switch



(SMF, PMF, High Power, Bidirectional)

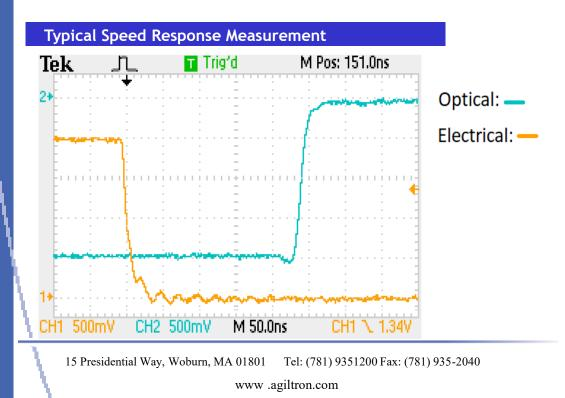
#### **Optical Path Driving Table**

Optical Path	TTL Signal		
ON for normal-open or OFF for normal-dark	L (< 0.8V)		
OFF for normal-open or ON for normal-dark	H ( > 3.5V)		

#### **Driving Board Selection**

Maximum Repetition Rate	Part Number (P/N)		
5kHz	SWDR-11a251111		
100kHz	SWDR-11a261111		
500kHz	SWDR-11a291111		

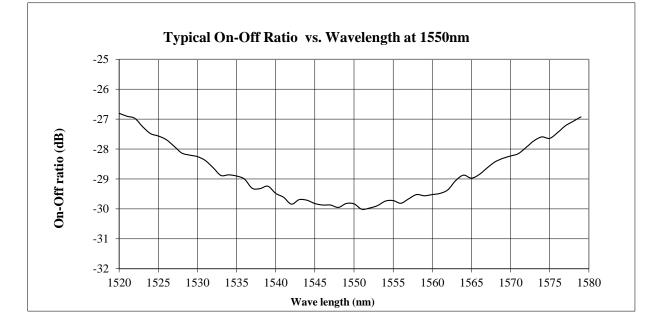
\* Note: For customers that prefer to design their owen driving circuit, they are responsible for the optical performance. For more technical information, please contact us.





### NanoSpeed<sup>TM</sup> 1x1 Series Fiber Optical Switch (SMF, PMF, High Power, Bidirectional)

#### **Typical Bandwidth Measurement**



#### **Ordering Information**

	1 1							
	Туре	Wavelength <sup>[1]</sup>	Configu	uration	Fiber	Туре	Fiber Length	Connector <sup>[2]</sup>
NSSW=Normal Power NHSW=2 W NHHW=5W	1x1=11	1060nm=1 2000nm = 2 1310nm=3 1410nm=4 1550nm=5 1625nm=6 850nm=8 780nm=7 650=E 550=F 400=G Special=0	Normally ope Stage= 11 Normally Opa Stage=21 Normally ope Stage= 12 Normally Opa Stage=22	aque/Single en/Dual	SMF-28=1 HI1060=2 HI780=3 PM1550=5 PM980=9 Special=0	Bare Fiber=1 900um Tube=3 Special=0	0.25m=1 0.5m=2 1.0 m=3 Special=0	None=1 FC/PC=2 FC/APC=3 SC/APC=4 SC/APC=5 ST/PC=6 LC/PC=7 Duplex LC=8 LC/APC=9 Special=0

[1]. The wavelength with red color can be implemented in the special version with a long lead-time.

[2]. Please contact for high power connectors.

www.agiltron.com



### NanoSpeed<sup>TM</sup> 1x1 Series Fiber Optical Switch (SMF, PMF, High Power, Bidirectional)

#### Q&A

#### Q: Does NS device drift over time and temperature?

**A:** NS devices are based on electro-optical crystal materials that can be influenced to a certain range by the environmental variations. The insertion loss of the device is only affected by the thermal expansion induced miss-alignment. For extended temperature operation, we offer special packaging to -40 -100 °C. The extinction or cross-talk value is affected by many EO material characters, including temperature-dependent birefringence, Vp, temperature gradient, optical power, at resonance points (electronic). However, the devices are designed to meet the minimum extinction/cross-talk stated on the spec sheets. It is important to avoid a temperature gradient along the device length.

**Q:** What is the actual applying voltage on the device? **A:** 100 to 400V depending on the version.

#### Q: How does the device work?

**A:** NS devices are not based on Mach-Zander Interference, rather birefringence crystal's nature beam displacement, in which the crystal creates two different paths for beams with different polarization orientations.

#### Q: What is the limitation for faster operation?

**A:** NS devices have been tested to have an optical response of about 300 ps. However, practical implementation limits the response speeds. It is possible to achieve a much faster response when operated at partial extinction value. We also offer resonance devices over 20MHz with low electrical power consumption.